Ratio VARIO FR 5315

Manual Backwash Filter



Field of application

The Ratio Vario FR is a compact filter of the SYR filter programme. It is designed as filtering valve for potable water installations. Its very compact

construction form also allows to protect single appliances (dish washers, water heaters, etc..).

Design

The flange for the manual backwash filter Ratio Vario FR is available in the connection sizes DN 15 - DN 25. The cascade-shaped filter insert is made of stainless steel.



Materials

The filter cap is made of shock-resistant synthetic material and the filter insert of stainless steel. The ring seals are made of asbestos-free fibre. All materials used are state-of-the-art. The synthetic and

elastomeric parts getting into contact with water designed for human consumption are approved by the German Public Health Office (KTW).

Installation

It is highly recommended to install filters to protect potable water installations against corrosion. When used at the domestic point of entry, the Ratio Vario FR filter should be installed directly behind the water metering device and be readily accessible.

Thoroughly flush the pipe prior to installation. Use filtered water from the first onset of the potable water installation. The main axis of the filter has to be in vertical position. Install the flange and

the filter under consideration of the direction of flow (arrow on the body) in the pipework without applying stresses.

Technical specifications

Operating pressure:
Operating temperature:
Mounting position:
Fluid:
Mesh width:

max. 80 °C Main axis vertical potable water 90 µm

min. 2 bar, max. 16 bar

Flow rate:

DN 15: 2,0 m³/h at 0,2 bar Δp
DN 20: 2,3 m³/h at 0,2 bar Δp
DN 25: 3,0 m³/h at 0,2 bar Δp
DN 15: 3,4 m³/h at 0,5 bar Δp
DN 20: 4,4 m³/h at 0,5 bar Δp
DN 25: 5,2 m³/h at 0,5 bar Δp

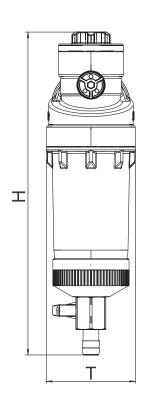
al number: 5315.00.00

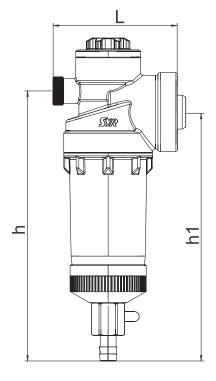
Maintenance

The filter should be backwashed every two months at the latest. Servicing the Ratio Vario FR only requires a service-key. To backwash the filter, open the ball valve and turn the lower part of the filter

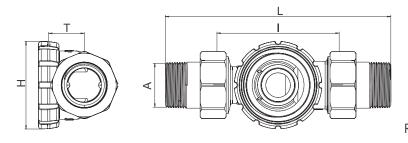
2 to 3 times to the left or to right. Close the ball valve again. Even during backwashing, the device continues to supply filtered water into the potable water system.







Ratio Vario FR



Ratio Vario Flange

Ratio Vario FR

THE THIRD THE					
Nominal size					
Dimensions in mm	H (mm)	230			
	h (mm)	191			
	h1 (mm)	176			
	L (mm)	88			
	T (mm)	63			

Ratio Vario Flange

Nominal size		DN 15	DN 20	DN 25
	Α	R ½"	R ¾"	R 1"
Dimensions in mm	L (mm)	160	157	165
	l (mm)	95	95	95
	H (mm)	64	64	64
	T (mm)	23	23	23



5315 Ratio Vario FR

Components / Order numbers

1

Plug 5315.00.901

2

Gauge-Plug 0828.08.000

3

Filter 5315.00.903

Filter cap complete 5315.00.904

(5)

Service key 5315.00.902

no fig. **Flange** DN 15

5315.15.008 5315.20.008 5315.25.008 DN 20 DN 25

