Safe-T Connect 2421

Leakage detection module



Field of application

The SYR Safe-T Connect 2421 offers a leakage detection system according to VP 638 that permanently supervises the installation as soon as it is activated. The Safe-T LS module can be mounted on any flange of the SYR flange system up to DN 32. Any valve suited for the flange can be fitted onto the module. The Safe-T can also be used as stand-alone version and can be connected to the internet.

Design

The Safe-T's monitoring electronic system is able to detect leakage. When the preprogrammed values are exceeded, the Safe-T isolates the whole installation. It also offers a special vacation function ensuring an intensified supervision. All important function data can be individually set with the management and diagnosis system.



Materials

The body is made of a high-quality low-lead brass alloy. The rubber parts are made of ageingresistant elastomer. Non-rusting steel is used for all other functional parts. All materials used are state-of-the-art. All synthetic parts getting into contact with water are approved by the German Public Health Office (KTW).

Installation

To install the Safe-T, use a flange DN 20 - DN 32 from the extensive Drufi flange program. Mount it either centrally downstream of the water metering device

Thoroughly flush the pipe prior to installation. Install the required Drufi connection flange under consideration of the direction of flow either in or locally to protect a single line. The Safe-T can be used separately or in combination, for instance with a Drufi or the IT 3000, IT 4000 or LEX 1500.

vertical or horizontal pipes. Do not apply stresses. All electric connections are pre-installed in factory.

Technical specifications

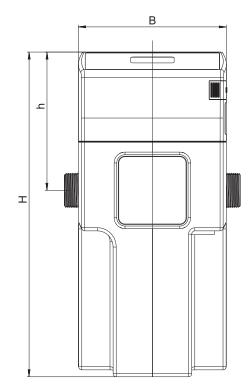
Operating temperature:	max. 30 °C	
Ambient temperature:	10 - 60 °C	
Nominal pressure:	16 bar	
Mounting position:	main axis vertical	
Medium:	Potable water	
Type of protection:	IP 21	
Batteries:	4 x LR06	
Voltage, power pack:	9V DC	
Load, external potential free contact:	IN 2: minimum 12V / 20 mA	
	Out: maximum 24V / 2A	
Start-up threshold:	5 Liter/h	
Flow rate:	DN 20: 2.0 m³/h at 0,2 bar ∆p	
	DN 25: 2,3 m³/h at 0,2 bar ∆p	
	DN 32: 2,5 m³/h at 0,2 bar Δp	
	DN 20: 3,5 m³/h at 0,5 bar ∆p	
	DN 25: 3,8 m³/h at 0,5 bar ∆p	
	DN 32: 4,0 m³/h at 0,5 bar ∆p	
	DN 20: 5,2 m³/h at 1,0 bar ∆p	
	DN 25: 5,7 m³/h at 1,0 bar ∆p	
	DN 32: 6,0 m³/h at 1,0 bar ∆p	
Werks-Nr.:	2421.00.010	

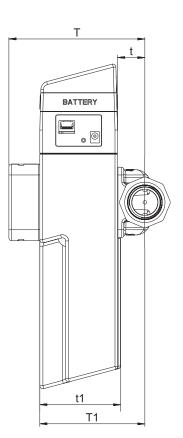
Maintenance

The Safe-T's design requires no maintenance for correct of

correct operation.

1





Nominal size		DN 20 - DN 32
Dimension	T (mm)	131,5
	t (mm)	26,5
	T1 (mm)	101,5
	t1 (mm)	78
	H (mm)	314
	h (mm)	133,5
	B (mm)	143

Safe-T Connect

Components / Order numbers

① Insulation

2 Emergency key

3 Controller

(**4**) Body

5 Blanking cap 2320.00.901

Accessories

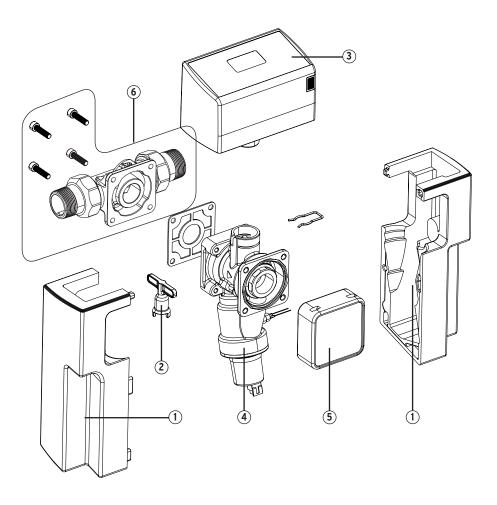
⑥
Drufi universal flange
DN 20 2315.20.005
DN 25 2315.25.005
DN 32 2315.32.005

Power supply adapter (no pict.)

(no pict.) 1100.00.900

Floor sensor 2421.00.021

Humidity sensor 2421.00.022



SYR